Venue Specifications for



Ballarat Civic Hall

300 - 304 Mair Street

Ballarat

As of November 2023



OFFICIAL

CONTENTS

Staff Contacts Theatre Access & Parking Theatrical Safety Test & Tag		Page 3
		Page 3
		Page 3
		Page 3
List	ted Equipment	Page 3
General Information		Page 4
	Foyer	
	Accessibility	
	Alcohol Licence	
	Production Office & Wi-Fi	
	Amenities	
	House Lighting	
	Orchestra Pit	
	Dressing Rooms	
	Green Room	
	Stage Door Office	
	First Aid	
	Laundry	
Auc	ditorium Dimensions and Specs	Page 6
	Auditorium Floor SWL	
	Seating	
Sta	ge Dimensions and Specs	Page 7
	Proscenium	
	Stage Width	
	Stage Depth	
	Stage Floor	
	Rake Angle	
	Stage SWL	
Sta	ge Facilities	Page 8
	Stage Loading	
	Stage Management & Prompt Corner	

OFFICIAL

Paging Relay

Workshop Facilities

Talk Back

Program/Video Relay

Trestle Tables

Stage Power

Noise Levels

Stage Machinery Page 9

House Curtain

Smoke Curtain

Fly Tower

Stage Truss

FOH Truss

Hanging Plot Page 10

Technical Equipment Page 10

Lighting

Audio

A/V

FΧ

Standard Plans Page 12



Staff Contacts

Kristy Witmitz | Venue Manager

Her Majesty's Theatre | Ballarat Civic Hall

M: 0408 118 031 kristywitmitz@ballarat.vic.gov.au

Megan Zanker | Acting Venue Business Development Coordinator

Ballarat Civic Hall

M: 0407 901 419 <u>mzanker@hermaj.com</u>

Andrew McDonald | Technical Operations Manager

Her Majesty's Theatre | Civic Hall

M: 0428 026 579 amcdonald@hermaj.com

Venue Access, Loading & Parking

Access for All Crew and Cast is via Stage Door at the rear of the Hall.

There is no Parking reserved at Civic Hall.

No parking is allowed on Civic Hall grounds unless loading or unloading.

Loading can be through the Front Foyer (no stairs), via the back door, stairs to the Stage and Auditorium, or via the Loading Dock to stage.

Theatrical safety

At Ballarat Civic Hall, we strive to achieve your performance outcomes, but safety must come first. All OHS policies and guidelines must be followed. Any staging or performance FX requiring extra safety documentation, professional installation or operation, extra sign off's and/or insurance will be required to have this documentation completed before any installation can begin.

<u>Please contact the Technical Operations Manager to discuss your performance requirements and to clarify any risk and OH&S documentation that will be needed to achieve your performance goals at Ballarat Civic Hall.</u>

Test and tag

All electrical equipment entering the venue must have a current test and tag sticker and must be visually inspected before use. Ballarat Civic Hall technical staff have the authority to prevent use of equipment without a current tag or if it fails a visual inspection.

Equipment listed

This document outlines the standard technical specifications and equipment for Ballarat Civic Hall. <u>Please</u> be aware that due to normal wear and tear, not all equipment listed will be available at all times.

Please contact the Technical Operations Manager to confirm the availability of equipment.

General Information

The theatre is in proscenium arch form, with a raked staged. The Auditorium consists of two levels, the Auditorium and Balcony.

There is NO fixed seating on the Auditorium floor. Civic Hall has 373 seats in the Balcony.

Auditorium may be configured for up to 642 seats theatre style, or 330 seated at round tables for dinners/dance. The round tables are 1.8 meters wide.

Foyer There are two Foyers at Ballarat Civic Hall.

The Main Foyer is accessed directly off Mair Street. The Balcony Foyer is accessed

through the Main Foyer.

Accessibility Wheelchair/disabled persons access to the Balcony and Balcony Foyer is available

via the Front Foyers, and Disabled Toilets on the lower levels.

Wheelchair access available to the Stage, Dressing Rooms, Greenroom, Auditorium,

Front Foyer, and Balcony levels via Lifts, both FOH and BOH.

Alcohol Licence Ballarat Civic Hall is not licenced for Alcohol provision. You must obtain your own

permit if serving/consuming alcohol in the venue.

*Please Note: If using a Caterer, please insure they provide their own Liquor

Licence.

Production Office Ballarat Civic Hall does not have a dedicated production office or Wi-Fi access FoH

or BoH.

Amenities Male and Female toilets in Front Foyer.

Male and Female toilets located on the lower-level backstage which have shower

facilities.

House Lights Main control unit is located in the FoH Switch Room. House Lights are located P

Side Stage and rear of Hall. These cannot be controlled through a lighting desk.

Orchestra Pit Please be aware there is NO Orchestra Pit at Civic Hall. Front rows of seating in the

auditorium can be removed to allow for an Orchestra in front of the stage.

Dressing Rooms

There are 5 dressing rooms on the bottom level below stage.

These are available to the Hirer, all have one table, bin and one mirror.

Dressing Room	Size	Area M ²	Occupancy
1	2.0 x 6.0	12	6
2	2.6 x 6.0	15	8
3	2.6 x 3.1	8	4
4	2.6 x 3.1	8	4
5	2.6 x 3.1	8	4

Green Room

10.9 x 7.6

82.84 Area M²

Occupancy: 40

Fitted with fridge, microwave, kettle, coffee, and tea making facilities.

Stage Door Office

No Stage Door Office, we do have a Back of House foyer that can be setup to

accommodate one.

First Aid

First Aid Kits are available in the Green Room, Stage level (P Side), FOH Foyer and

Balcony Foyer.

Laundry

Ballarat Civic Hall is not currently fitted with Laundry Facilities.

Closest Laundromat's are:

Bright n Bubbly Laundry

919a Macarthur St, Lake Wendouree. Ph. 0434 564 345

Opening Hours 5am - 11pm

Or

Ballarat Laundry

711 Stuart St, Ballarat Central. Ph. 5331 6476

Opening Hours 6am - 12am

Auditorium Dimensions & Specs

Auditorium Floor Concentrated load = 2.7 kN (270 kg)

Uniformly distributed load = 4.0 kPa (400 kg/m₂)

Based on the above loading a mobile scaffold with a total loaded weight of 1000 kg can be used. As the limit for a concentrated load is based on the flooring, a higher localised load for a fixed scaffold or similar may be able to be used subject to

providing spreader boards over the joists.

Seating Auditorium 642 Seating Theatre Style

1000 Standing

33 Tables and 330 Chair Setup (10 Chairs per table)

<u>Balcony</u> **373** Seats (Permanent)

Auditorium Dimensions Main Floor Length (back wall to front of stage) 31.22 metres

Width (wall to wall) 26.30 metres

Width (columns to columns) 18.10 meters

Height to FOH Bars 8.30 meters

Height to Roof 10.60 meters

Stage Dimensions & Specs

Proscenium Width 10.76 metres

Height 6.90 metres

Height to fringe 5.60 metres

Stage width (wall to wall) 19 metres

Stage depth Apron to Setting line/House Curtain 0.72 metres

Back of Proscenium to Back Truss 7.90 metres

Back of Proscenium to rear wall 11.65 metres

Stage floor Surface is Masonite panels laid over a concrete floor. Colour is Matte black.

If a colour change is required by the hirer and possible in Venue Timetable, the cost to return it back to black is charged back to the Hirer. Please contact the Technical

Operations Manager if this is a requirement.

Rake Angle Rake angle is approx. 1:25

Stage SWL Concentrated load = 30 kN (3000 kg)

Uniformly distributed load = 4.2 kPa (420 kg/m₂)

Please note that the concentrated load of 3000kg is based on a load applied over an

area of 1m x 1m and this can be applied at any location on the floor but is not

considered in conjunction with the uniformly distributed load.

Stage Facilities

Stage Loading

Ballarat Civic Hall has a simple lift and loading dock to stage which is accessed via

the Library Carpark. SWL is 2000kgs.

Stage loading is from either the front doors through the Hall to the stage (no stairs),

via the back foyer (passenger lift or stairs), or via the Loading Dock Lift.

Stage Management No permanent setup. Access to House Light Control.

& Prompt Corner

Paging Relay

Civic Hall has a basic call to stage system setup to Greenroom and the 5 Dressing

Rooms. Call mic is located in Prompt Corner at Stage managers Location.

Workshop **Facilities**

Ballarat Civic Hall has no workshop facilities.

Talk Back

Ballarat Civic Hall currently has basic talkback system for communication from

Prompt Corner to the Operating Position and access to 4x wireless belt packs if

required.

Program/Video

Ballarat Civic Hall has no program/video relay facilities.

Relay

Trestle Tables 9 Large Trestle Tables

8 Small Trestle Tables

Stage Power

We have 6x 32A 3phase points for use, located on P side stage.

Noise Levels

Sound Pressure Levels within the auditorium should not exceed an average of 88dB continuous exposure per four hours per day (National Health and Medical Research Council of Australia). For Sound Pressure Levels in excess of 88 dB to a maximum Peak Level of 140dB hearing protections must be made available to Civic Hall staff

and patrons.

Stage Machinery

House Curtain French tab style opening, operated from prompt corner. (Red)

Smoke Curtain Material Fire resistant fibre

Auto control/Manual control Prompt or OP corner

Operating time Approximately 30 Seconds

Please Note: Nothing is to be placed beneath or impede the operation of the

Smoke Curtain at any time.

Fly Tower Stage to Grid DS. 16.4 metres

US. 16.6 metres

Stage to Fly Gallery DS. 7.38 metres

US. 6.95 metres

Width between fly galleries 15 metres

Stage Truss 2 electric winches operated from stage floor PS.

Load capacity 200kg

Length 12 metres

FOH Truss 2 electric winches operated from stage floor PS.

Load capacity 700kg

Length 12 metres

Truss Patching Each truss consists of 18x 240v 10A non switched patchable outlets

Each truss features 2 DMX points

FOH Truss 2 features data and video ports and audio on each end of the bar

Please Note: This system includes a 36-way patch panel.

Hanging Plot

9350mm Rear Tabs (Drawable, Dead Hung)

8620mm LX 2 (Electric Winch)

8100mm Legs and Border (Dead Hung)

4700mm Legs and Border (Dead Hung)

2000mm LX 1 (Electric Winch)

1020mm House Curtain (operated from P side stage)

920mm Fire Curtain

820mm Pelmet (Dead Hung)

720mm Back of Proscenium (Scene Line)

0mm Edge of Stage

-4,100mm FoH 1 (Electric Winch)

-13,300mm FoH 2 (Electric Winch)

Technical

The standard operating position for sound and lighting are located at the centre, rear of the Auditorium.

There are currently floor traps in this position equipped with 240V power, DMX, SDI, Ethercon and standard CAT 6 lines.

Standard Equipment - Lighting

1x Hog 4 Console + 12 Fader Extension Wing and Touch Screen (Long Term Hire)

2x Streams of 5 Pin DMX

1x 12ch Dimmer

3x 12ch Distro

1x 6ch Distro

Fixtures: FOH 2 - 4x F-915FC LED Fresnel's (Coloured House LX)

- 6x Source 4 750w Profiles (FoH Wash)

FOH 1 - 6x Source 4 750w Profiles (FoH Wash)

LX 1 - 4x F915FC LED Fresnel's (Coloured Stage Wash)

LX 2 - 9x Slim Par PRO H LED Cans (Back Light)

Floor LX - 8x Slim Par PRO H LED Cans

- 2x Truss Booms consisting of 10x Slim Par PRO H (5 per truss)

- 4x Lonestar Moving Head Profiles

Standard Equipment - Audio

FoH System including Front Fill consisting of:

1x Turbosound Mini Flash 550 Line Array – L/R configuration 1x Lo and 5x Hi/Mid cabinets per side (2x Lo and 10x Hi/Mid cabinets in total), 2x EV Quad 15 Sub Woofers (Long Term Hire) and 4x EAW SM200iH (Front Fill)

- 6x Turbosound NuQ112 Powered Wedges
- 1x Midas M32 Console + 2x I/O (16+8) racks
- 2x Ethercon for digital multicore (Operating position to Prompt corner)
- 1x 12ch Distro
- 4 x Sennheiser H/Held microphones
- 4x Round base stands with boom arms
- 1x Stereo DI in Prompt Corner
- 1x Stereo 3.5mm input at console
- 1x Wired backup in Prompt corner on 20m XLR
- 1x Wireless Shout microphone
- 1x Talk to Stage microphone
- 1x SM feed and speaker
- 4x Stage Boxes (8 Sends + 4 Returns)

Civic Hall also has access to a small number of mics, stands and cabling. Please contact the technical department to discuss options.

Standard Equipment – A/V

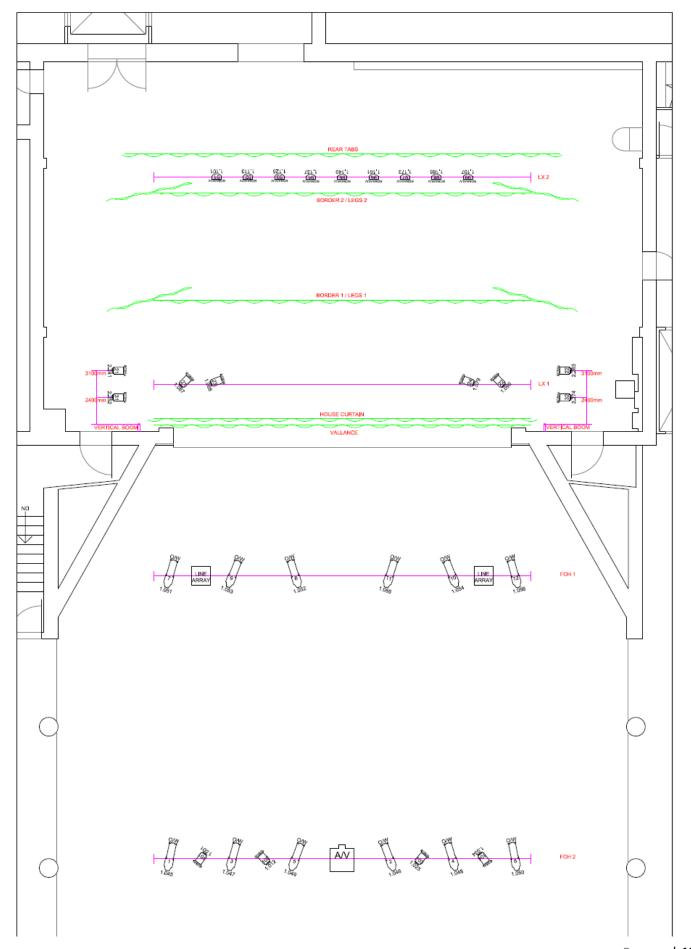
1x Panasonic 10k Lumen Laser Projector (** This item has a usage fee)

1x 4.5m Fast fold standing screen with front projection surface.

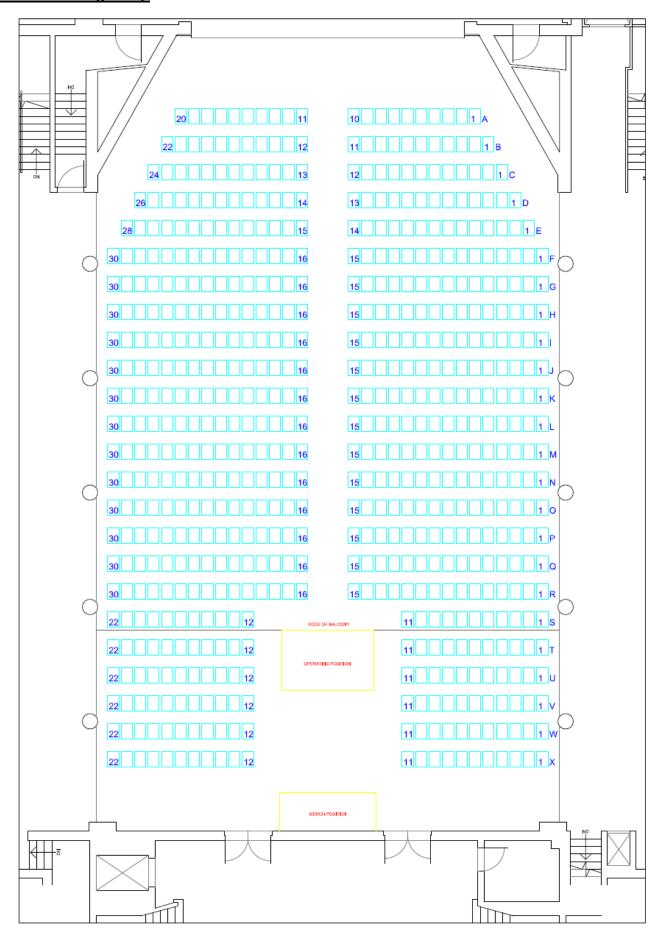
Standard Equipment - FX

- 2 x Unique 2 Hazers (** This item has a usage fee)
- 1x 30cm Mirror Ball
- 8x H1 Battery LED Pin Spots + D-Fi Hub

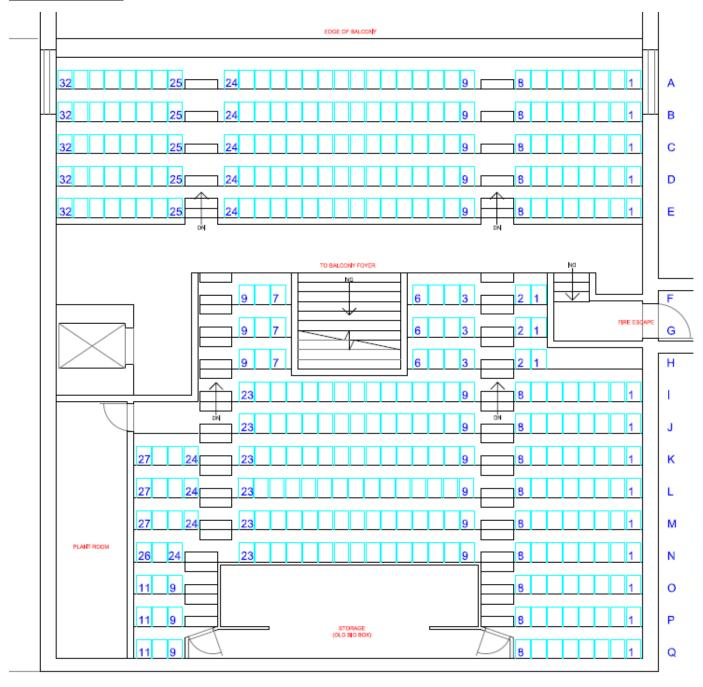
Standard Lighting Rig



Standard Seating Setup



Balcony Seating



Standard Table Setup

